## The Not Lost Generation:

### A follow-up study of Cal State Northridge Students



**Study Team:** Richard W. Moore, Management (richard.moore@csun.edu) **Kenneth Chapman**, Economics Bettina Huber, Institutional Research **Catherine Hou, COBAE** 

### The College of Business and Economics

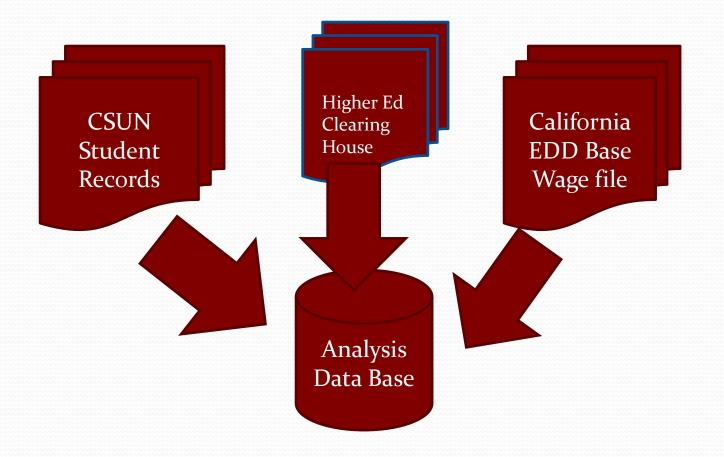
CSUN CALIFORNIA STATE UNIVERSITY NORTHRIDGE

## **Project Purpose**

- To find out how CSUN students do in the labor market over time.
  - Are they employed?
  - How much do they earn 2, 5 and 10 years after leaving?
  - What industries do students work in?
  - What experiences lead to labor market success?



## The Approach



# **CSUN Student Records**

- All Entering Students 1995-2005
  - First time freshmen
  - Transfers
  - PostBac
  - Total 95,000+
- Allows us to trace graduates and exiters (no longer enrolled at time of study)

# California Base-Wage File

- All California Workers with earnings covered by Unemployment Insurance (ES 202 File): 90% of all workers.
- Quarterly earnings as reported by employers, not self reported.
- Industry, but not occupation, is included.
- Individuals may have multiple employers in a quarter.

# **Key Assumption**

- Records without earnings **three or more** consecutive quarters are **not found**.
- You may:
  - Move out of state
  - Out of labor market (raising children, deceased)
  - Other possible explanations: in military, federal employee, self employed

## **Other Measurement Stuff**

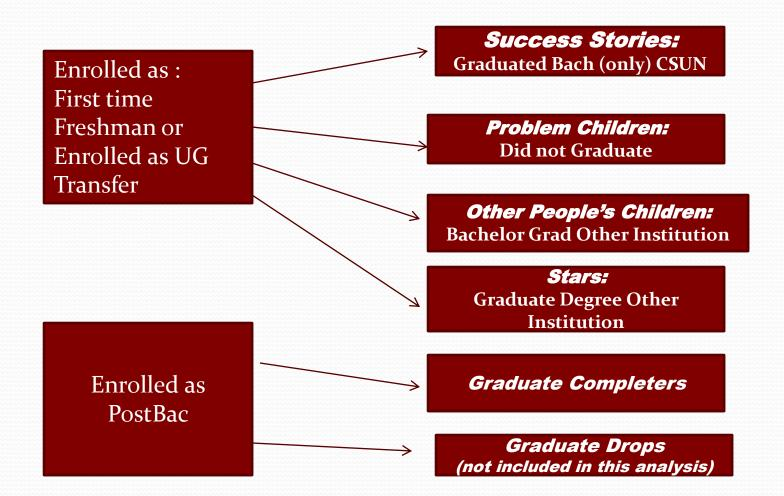
- Earnings are adjusted for inflation to 2012 \$\$\$.
- "Exiters" or Dropouts are student who stopped attending any college or university 1995-2012 without completing a degree.
- Identified students who graduated elsewhere with National Clearing House.

## **Complete Description of Method**

http://www.cshe.berkeley.edu/publications/yes-can-they-earn-living-methods-creating-effective-systemmeasuring-labor-market

🔘 YES, BUT CAN THEY EARN 🗙 🌃 Home   University of Califo 🗴 🕂						×
🛭 🗑 www.cshe. <b>berkeley.edu</b> /publications/yes-can-they-eam-living-methods-creating-effective-syst	tem-measuring-labor-market		▽ C Q Search	☆自	<b>↓ ☆ 9</b>	=
Bookmarks ×						<u>^</u>
Search:			Home   Contact   Subscribe			
Bookmarks Toolbar	CSHE					- H.
a 🔚 Bookmarks Menu			Search CSHE			- 11
Recently Bookmarked						
Recent Tags	ABOUT PEOPLE	EVENTS PUBLICATIONS RESEARCH NEWS VISITING SCHOL	LARS SUPPORT C SHE			
> 📑 Mozilla Firefox						- 12
Onsorted Bookmarks	Home » Publications » ROPS					- 12
Bank of America — Banking,						- 12
Southwest Airlines   Book Flig	YES, BUT CAN THEY I	EARN A LIVING? Methods for Creating an Ef	ffective System of			
S My Shutterfly   Shutterfly	Measuring Labor Mark	et Outcomes in Higher Education				
💭 Gmail - Email from Google	YES BUT CAN THEY FARM A LIVING	2 Methods for Creating an Effective System of Measuring Labor Market				
🕗 Turnitin - Login	YES, BUT CAN THEY EARN A LIVING? Methods for Creating an Effective System of Measuring Labor Market Outcomes in Higher Education by Richard W. Moore, Kenneth Chapman, Bettina Huber and Marks Nors					
Candmark - Los Angeles	CSHE.5.13 (April 2013)					
📟 In Today's Paper - Wsj.com						
LA Court Western Academy of Manage	Download PDF Document					- H.
i Stephanie & Charles	Abstract:					
Stephane of enables All Aboard The Valley-Westsid		ge Scorecard which will include a yet to be determined measure of				- H.
Journal of Vocational Educati		amine the political context that drives this initiative and examine the				- 11
Gendered Language in Teachi		statewide systems to measure the labor market outcomes of higher				112
N eTravel Guides & FAQ   Califo		o support a system that would generate valid labor market measures that r education in California, and disaggregate down to campuses,				
http://ncaapool.elementfx.co		It results from a large-scale pilot project using these principles that				1
🚼 Sign in to Gmail - Gmail Help	generated labor market outcomes for 4	4,000 college students from California State University Northridge. Finally,				
		a statewide system to measure labor market outcomes in California. A				
		policymakers representing the three public segments (University of the California Community Colleges) and the private sector can come				
		at the California Community Colleges) and the private sector can come st, the California Postsecondary Education Commission (CPEC) would				
		it had representatives from all higher education segments. But it was				
		oudget cuts, so an alternative is needed. We believe that a system that				- 12
		will be stronger in the long run than one that is imposed legislatively. We				- 12
		e a high level administrator to join an ad hoc group to develop a system boards of each system. Private institutions should be represented as well				- 12
	and should encourage their colleagues					- 12
						- H.
			<b>D</b> 1 1			- 12
	© UC Regents		Berkelev			
	-		UNIVERSITY OF CALIFORNIA			

### We Created Six Paths Through CSUN

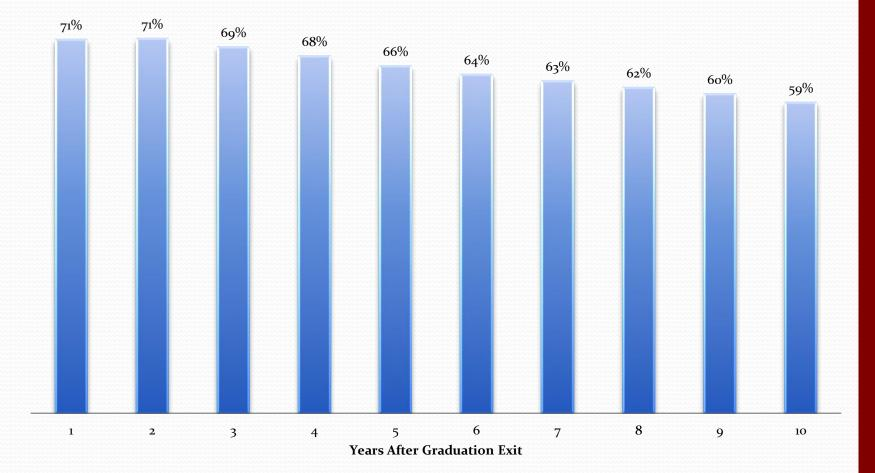


### How Have the Initial Data Been Used?

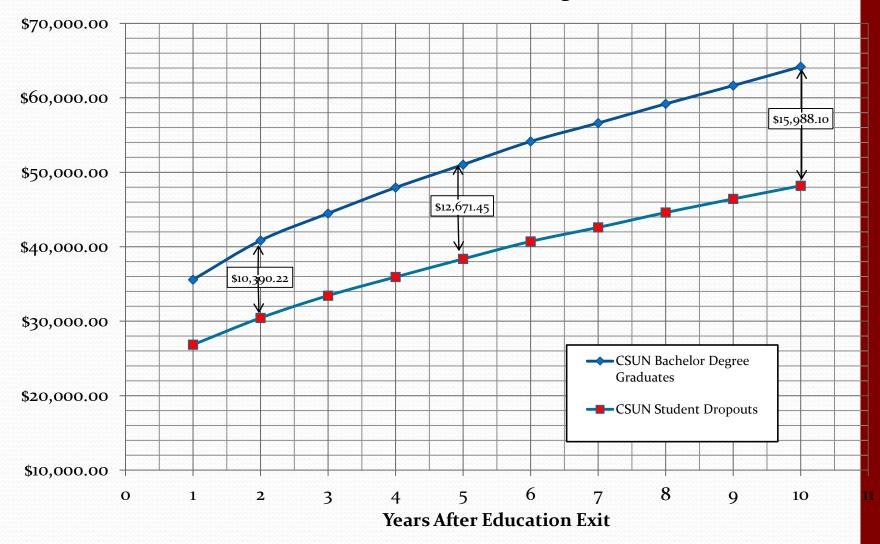
- Posted on campus IR website.
- Used in:
  - Faculty development
  - Accreditation Reports
  - Program reviews
  - Describe contribution/alignment with local economy
  - Lobbying
  - Government relations

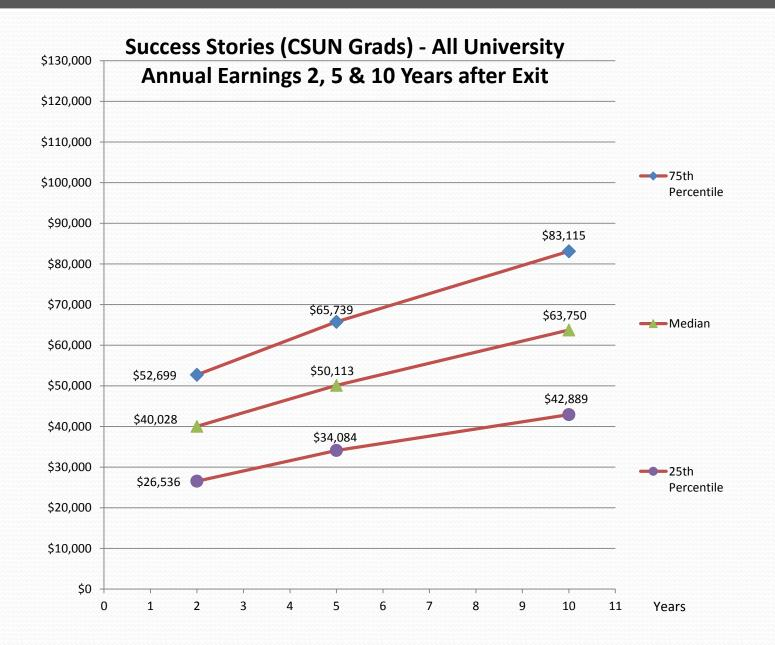
### **CSUN** Graduates Found in the California Labor Market

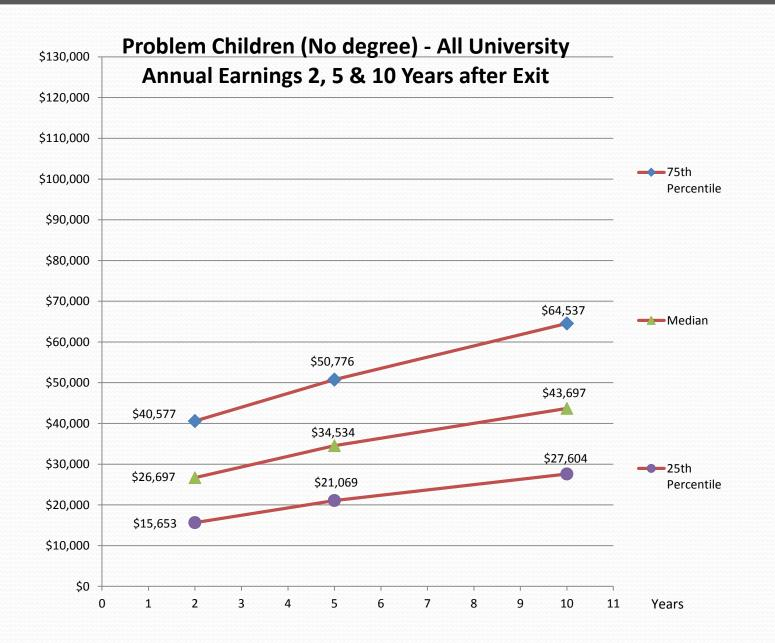
% CSUN Bachelor Degree Graduates Found of All CSUN Bachelor Degree Graduates who entered between 1995-2005 (No higher degree included)

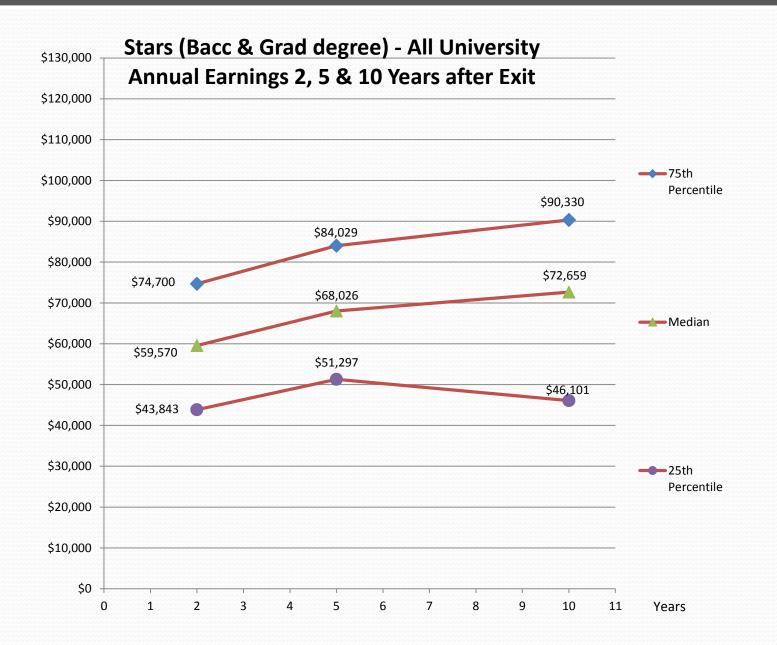


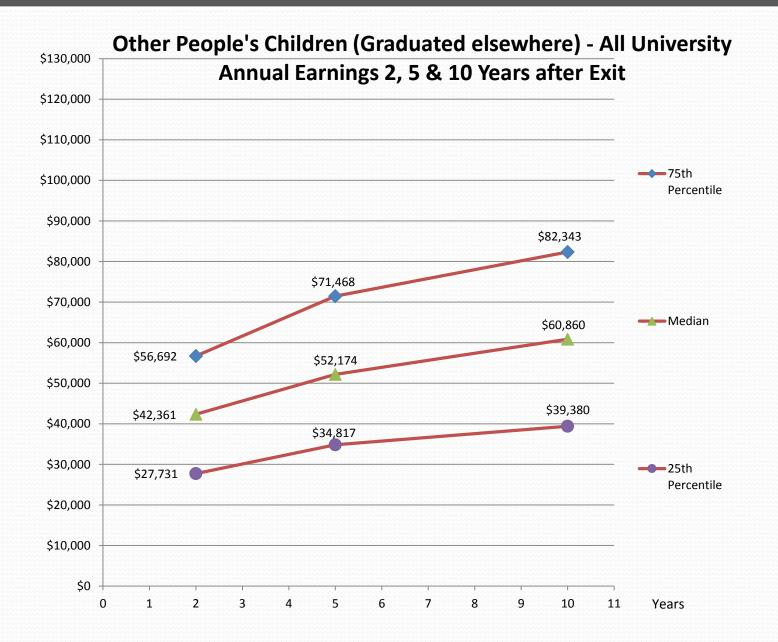
### Average Annual Earnings of Graduates and Dropouts from CSUN Bachelors Programs

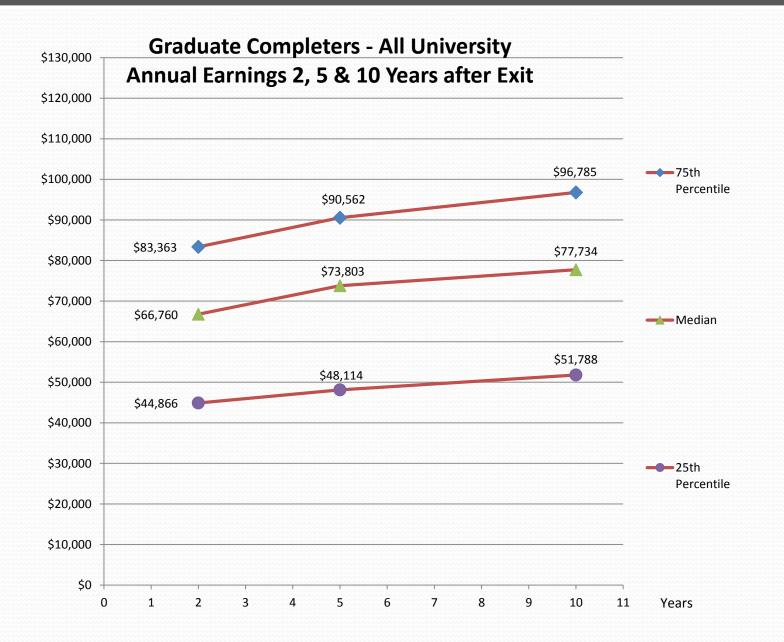




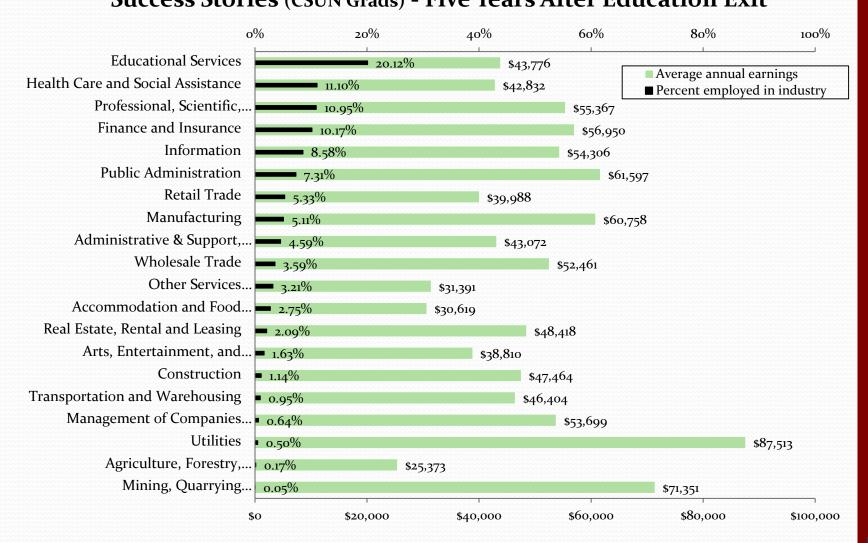






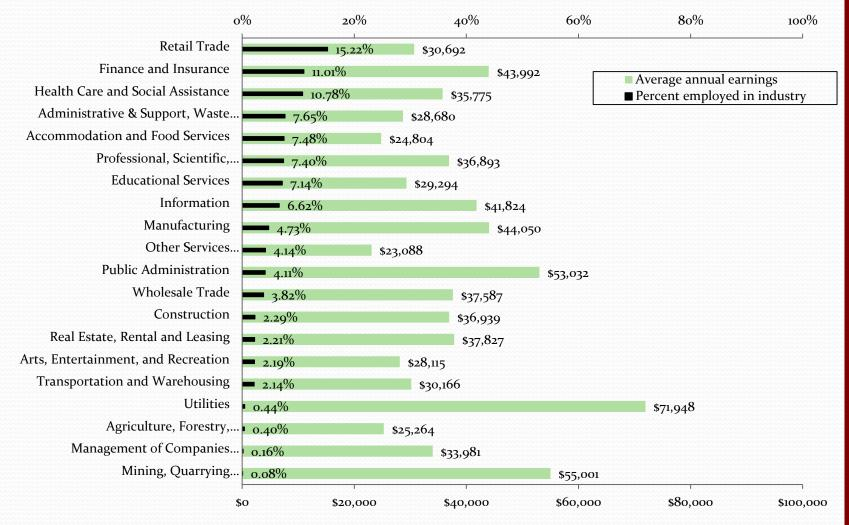


#### CSUN Graduates Employment & Earnings by Industry All University Success Stories (CSUN Grads) - Five Years After Education Exit

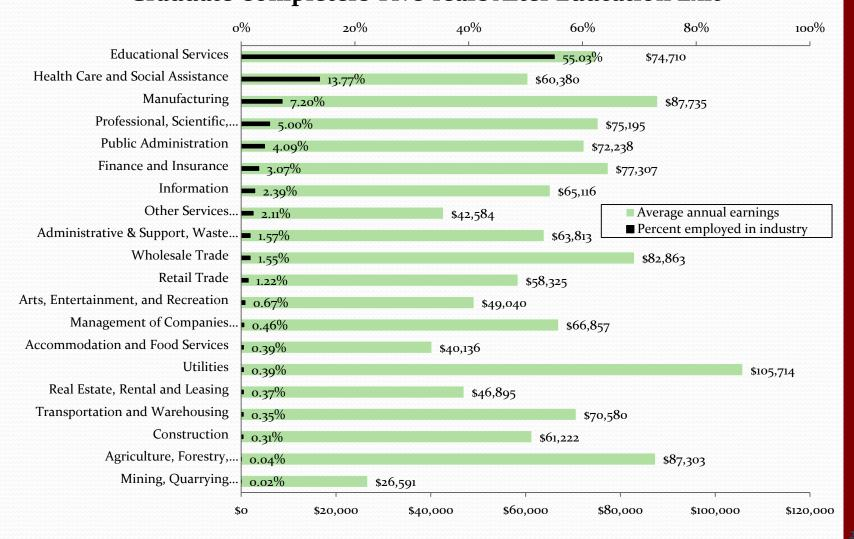


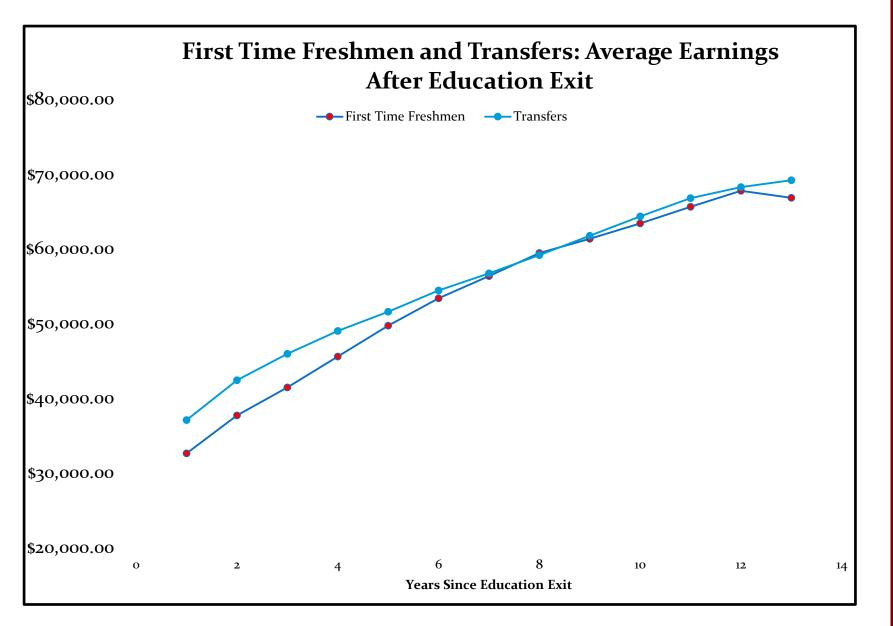
### CSUN Students Employment & Earnings by Industry All University

#### Problem Children (No degree) - Five Years After Education Exit



### CSUN Graduates Employment & Earnings by Industry All University Graduate Completers-Five Years After Education Exit





#### 

### How Can We Use Results in the Future?



## Future Uses of Results

- Measure effectiveness of particular program features:
  - Remediation
  - Working while in college
  - Working on campus vs off
  - Demographic differences in earnings
  - Entering as transfer student or first time freshman
- Develop benchmarkable system-wide measures in a dashboard.
- Information for student career planning.
- Economic planning tool for the region.